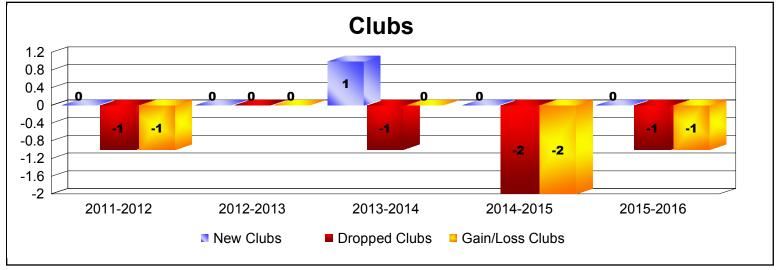
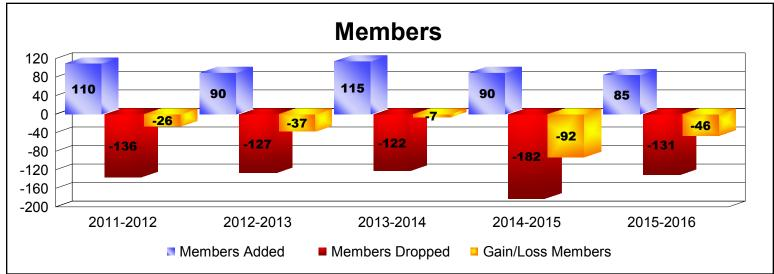
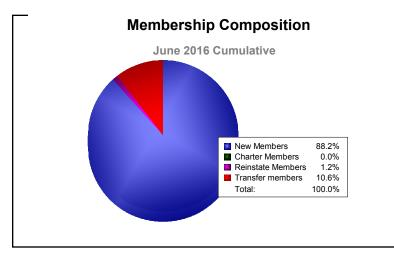
District 14 D

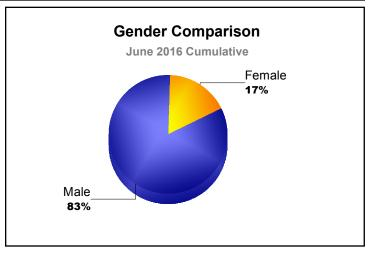
As of June 2016 Cumulative

Year	New Clubs	Dropped Clubs	Gain/ Loss Clubs	New Members	Charter Members	Reinstate Members	Transfer Members	Total Member Added	Total Members Dropped	Gain/ Loss Members
2011-2012	0	-1	-1	96	0	5	9	110	-136	-26
2012-2013	0	0	0	79	0	6	5	90	-127	-37
2013-2014	1	-1	0	84	20	2	9	115	-122	-7
2014-2015	0	-2	-2	73	1	2	14	90	-182	-92
2015-2016	0	-1	-1	75	0	1	9	85	-131	-46
Average	0	-1	-1	81	4	3	9	98	-140	-42









MBR0065 Page 1 of 1 9/15/2016 10:41:20AM